



# TOTALLY DIFFERENT.



# Item No. \_\_\_\_\_

# **C713** Soft Serve Freezer

Twin Twist

# **Features**

Offer all the popular soft serve variations from low or non-fat ice creams to custards, yogurt and sorbet. Serve two separate soft serve flavors, or an equal combination of both in a twist.

# **Freezing Cylinder**

Two, 3.4 quart (3.2 liter).

# **Mix Hopper**

Two, 20 quart (18.9 liter). Separate hopper refrigeration (SHR) maintains mix below 41°F (5°C) during Auto and Standby modes.

# **Indicator Lights**

Digital readout displays hours since last brush cleaning to assure product safety. Mix Low light alerts operator to add mix. Audible alarm may be enabled to sound when mix is low. When the Mix Out light flashes, the unit shuts down automatically to prevent damage.

# **Touch Screen Controls**

Microprocessor touch controls are embedded in durable tempered glass panel. Multiple languages are selectable. Viscosity is continually measured to dispense consistent quality soft serve desserts. Temperatures in the hoppers or freezing cylinders may be displayed at any point of operation, in either Fahrenheit or Celsius. Draw counter allows operator to view number of servings dispensed.

# Standby

During long no-use periods, the standby feature maintains safe product temperatures in the mix hopper and freezing cylinder.

# **Two Locking Casters**

Front casters have a locking feature for operators to keep equipment in place. The lock can be released to move the equipment for cleaning.



Integrated Syrup Rail Option - 2 room temperature with lids & ladles, 2 heated with syrup pumps

International Office Taylor Company S.r.I. Roma, Italy Tel: **+39-06-420-12002** Fax: +39-06-420-12034 e-mail: romeoff@taylor-company.com Kerekes Bakery & Rest. Eqmt.



Rockton, Illinois 61072 800-255-0626 Phone 815-624-8333 Fax 815-624-8000 www.taylor-company.com e-mail: info@taylor-company.com

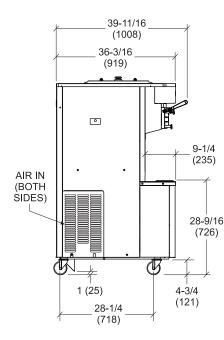
Standard 6

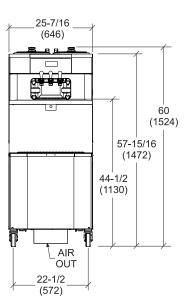
LISTED

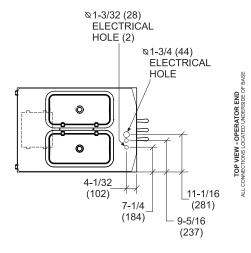
SA2650

Selected 50 Hz. Models

# **C713**Soft Serve Freezer







NOTE: FIGURES IN PARENTHESES INDICATE MILLIMETERS

Weights	lbs.	kgs.	
Net	733	332.5	
Crated	793	359.7	
	cu. ft.	cu. m.	
Volume	67.4	1.91	

Dimensions	in.	mm.
Width	25-7/16	646
Depth	39-11/16	1008
Height	60	1524
Floor Clearance	4-3/4	121
*Mounted on standard cas	sters	

Electrical		cimum o Oino		imum	Dalas (D)
	Fus Left	e Size Right	Left	Ampacity Right	Poles (P) Wires (W)
208-230/60/1 Air	35	35	25	23	2P 3W
208-230/60/1 Air, Syrup	35	35	26	23	2P 3W
208-230/60/1 Water	35	35	25	23	2P 3W
208-230/60/3 Air	20	20	17	15	3P 4W
208-230/60/3 Water	20	20	17	15	3P 4W
220-240/50/1 Air	25	25	21	19	2P 3W
380-415/50/3N~ Air	12	10	9	8	4P 5W

This unit may be manufactured in other electrical characteristics. Refer to the local Taylor Distributor for availability. (For exact electrical information, always refer to the data label of the unit.)

Hz

ph

**Cooling:**  $\Box$  Air  $\Box$  Water

### **Bidding Specs**

Electrical: Volt

Neutral: □ Yes □No

#### **Options:**

# Specifications

## Electrical

Two dedicated electrical connections are required. See the Electrical chart for the proper electrical requirements. Manufactured to be permanently connected. Consult your local Taylor distributor for cord & receptacle specifications as local codes allow.

#### **Beater Motor**

#### Two, 1.5 HP.

#### **Refrigeration System**

Two, 9,500 BTU/hr. R404A. Separate Hopper Refrigeration (SHR), One, 400 BTU/hr. R134a. (BTUs may vary depending on compressor used.)

#### **Air Cooled**

Minimum 3" (76 mm) around all sides. Install the deflector provided to prevent recirculation of warm air. Minimum air clearances must be met to assure adequate air flow for optimum performance.

#### Water Cooled

Water inlet and drain connections under side of base 1/2" FPT.

### **Options**

- Cone Dispenser
- Drain Adaptor (for ease of rinsing & cleaning)
- Draw Valve Lock Kit
- Faucet
- Hopper Locks
- Hopper Agitators
- Panel Spinner
  Svrup Bail (Inter
- Syrup Rail (Integrated)
  Syrup Rail Kit (side mount)
- Syrup Hall Kit (Side Houlit)

Continuing research results in steady improvements; therefore, these specifications are subject to change without notice.



## Taylor Company,

A Division of Carrier Commercial Refrigeration, Inc. Rockton, Illinois 61072 815-624-8333 **800-255-0626** Fax 815-624-8000 www.taylor-company.com